

SZI 1015

IR Audio Transmission Technology | Modulators/Radiators

Cat. No. 004394

General Description

The SZI 1015 is a 2-Watt radiator with a coverage area of up to $400~\text{m}^2$. The radiator is switched on and off automatically by the modulator's RF carrier. The RF signal from the modulator can be daisy-chained via BNC sockets. A barrier strip with RF and DC inputs and outputs is connected in parallel. The radiator has a 5/8" thread and comes with a 3/8" and 1/2" adaptor, it can therefore easily be mounted to various attachments.



Technical Data

IR diodes.

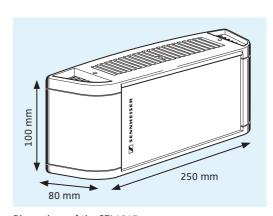
Average radiating power	2 W
Max. coverage area	400 m
Carrier frequency range	30 kHz – 6 MHz
RF input	50 mV − 3 V, approx. 5 kΩ
Inputs/outputs	BNC sockets/barrier strip
Threshold voltage for	
automatic on/off function .	50 m\
Operating voltage	25 – 30 V D0
	(via NT 1015 or SI 1015)
Current consumption	
- operation	0.7 A at 25 \
- stand-by	max. 60 m
Dimensions	250 x 100 x 80 mm
Weight	annrox 13kg

Features

- 2-Watt radiator for the carrier frequencies 2.3 and 2.8 MHz
- Maximum coverage area of 400 m², automatic on/off function and RF output socket for daisy-chaining the signal to additional radiators
- Wide range of mounting accessories
- Delivery includes: SZI 1015 radiator

Recommended Accessories

Mains unit	
NT 1015-EU European version	Cat. No. 004560
NZT 1015 -120USA version	Cat. No. 004561
BNC-BNC co-axial cable	
GZA 1019 A 1 (1 m)	Cat. No. 002324
GZA 1019 A 5 (5 m)	Cat. No. 002325
GZA 1019 A 10 (10 m)	Cat. No. 002326
GZV 1019 A BNC coupler	Cat. No. 002368
GZG 1029 swivel joint	Cat. No. 003226
GZP 10 mounting plate	Cat. No. 003139
MZT 100 anti-vibration table stand	Cat. No. 001883

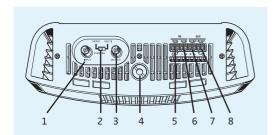


Dimensions of the SZI 1015



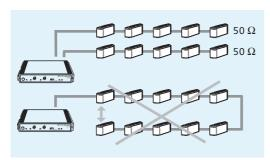
SZI 1015

IR Audio Transmission Technology | Modulators/Radiators



- 1 RF input (BNC)
- 2 Mono/multi switch
- 3 RF output (BNC)
- 4 Thread for mounting
- 5 RF input terminals
- 6 DC input terminals
- 7 DC output terminals
- 8 RF output terminals

Sockets and controls of the SZI 1015



Creating RF chains

With its compact size and various thread sizes (5/8", 3/8" and 1/2"), the SZI 1015 radiator makes for versatile mounting. It has a coverage area of up to 400 m^2 in single-channel operation and can be switched between mono and multi-channel operation. Please note that in multi-channel mode, this maximum coverage area decreases proportionally with the number of channels transmitted.

The RF signal from the modulator is fed to the radiator via a BNC socket (1) and can be daisy-chained to other radiators via the BNC RF output (3). Alternatively, the modulator's RF signal can also be fed to the barrier strip. Terminal 5 is the RF input and terminal 8 the RF output for daisy-chaining the signal to further radiators. When using an SI 1015 modulator, the SZI 1015 does not need to be connected directly to the mains via an NT 1015 mains unit, but can be supplied with the correct DC voltage via the SI 1015 modulator.

The necessary supply voltage is also available at the barrier strip, terminal 6 being the DC input and terminal 7 the DC output. For more information on how to connect the signal and supply cables between the modulator and the radiator please refer to the SI 1015 description. The SZI 1015 is fitted with an automatic on/off function: when it receives a carrier from the modulator, it switches on — and off again when the RF signal is no longer present. The switching threshold is 50 mV.

When setting up a radiator chain, you should bear in mind that the last radiator in an RF chain must be fitted with a 50 Ω terminating impedance in order to avoid standing waves. You should also keep in mind that signals can cancel out when cables are very long and coverage areas of radiators overlap. In order to avoid reception problems, you should use both RF outputs of the modulator and set up two RF chains (see also Planning Theory).